Concrete Pumps / Boom Pumps





Watching Video

Boom Type 5 section RZ-folding

Vertical Reach 53m

Horizontal Reach 47.9m

> Depth Reach 38m

Delivery Pipe Diameter 125mm

Slewing Range 360°

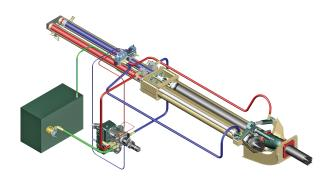
Outrigger Diagonal extension (Front) Swing-out (Rear)





FFH SYSTEM (Free Flow Hydraulic)

This type of FFH Hydraulic Pressurized Systems combined with **Rexroth**[®] pumps and **Hawe**[®] boom control block is widely recognized to all over the world due to efficiency and stability. Currently Everdigm Pumps are applying these systems for longtime and widely known and also proven the products to everyone. Based on these facts FFH systems are used all over the world and mostly welcomed. Efficient pumps, less boom bouncing and less noise for while it operates. As above all, these reasons they are providing comfortable working area.



FEATURES

PUMPING UNIT

BOOM & STRUCTURE

5 Stage RZ-Folding Boom
Diagonal Extension Front Outrigger (Two Stage)
Swing Rear Outrigger (One Stage)
Outrigger Pilot Check Valves
Hyd. Motor and Gear Type Boom Slewing
High Pressure End Hose (3m)
Boom & Deck Pipe Diameter 125mm
Greasing Port on Boom Link and Pedestal
Bubble Gauge on Both Side
Water Pump, Water Tank, Cleaning Hose and Spray Nozzle
Working Light on Pedestal and Platform

HOPPER

Easy Clean Type Hopper
Hi-Manganese Agitating Paddle
600 Liter Volume Hopper
Hopper Outlet Diameter 180mm
S2018 Type S-tube (Dia.200-180mm)
Flap Elbow (Dia.180-150mm) with Cleaning Port
Reducing Pipe (150-125mm)
Tungsten Carbide Wear Ring and Plate
Hydraulic Agitator Motors on Both Side Hopper
Auto Lubrication
Working Light on Hopper

Direct connecting main pump and hydraulic cylinders
improve pumping efficiency
Less peak pressure & less boom bouncing by peak
pressure control
No need of big oil tank
Cut down maintenance cost
Applying suction filter
Prevent contamination in main pump
Centralized pumping controller
Easy access and maintenance

CONTROL KIT

Wire Remote Control (40m Cord)
Wireless Remote Control (Proportional)
Remote ON/OFF Pumping
Remote ON/FF Engine
Infinite Variable RPM Control
Boom Control Block
Outrigger Control Block on Both Side
Emergency Stop Switch
Electric Main Control Panel and Local Controller
Pneumatic Solenoid Valve Type PTO Control
Stroke Changeover Switch

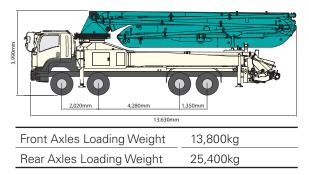
OPTIONAL

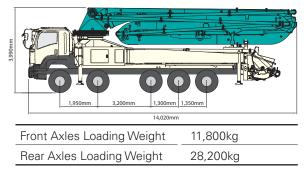
	Twin Wall Pipe			
Boom	Auto Lubrication			
	Working Light			
	One Side Support (OSS) System			
Outrigger	Rear Outrigger Auxiliary Fuel Tank			
	Pipe Storage Bracket on One Side Rear Outrigger			
	Cover			
Hopper	Safety Device			
поррег	Central Manual Lubrication			
	Vibrator			
Platform	Aluminum Platform			
Paint	Customized Color			

Note) For more optional item not mentioned above please consult the manufacture.

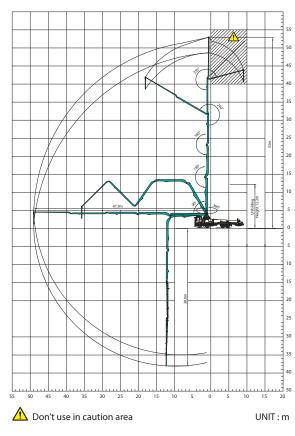
SPECIFICATIONS

DIMENSIONS





* Weight and dimension figures here are subject to change on various chassis option and additional axle application etc.



WORKING RANGE

PUMP

2116
Closed Free Flow Hydraulic
A4VG125X2
Dia.230
Stroke 2,100
Dia.140
Stroke 2,100
′h) 160
ar) 85
30
S-Tube, S2018 (Dia. 200-180mm)
600

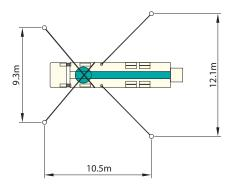
BOOM

Folding Type	5 Stage RZ-folding
Slewing Angle	360deg.
Max. Vertical Reach	53m
Max. Horizontal Reach	47.9m
Max. Depth Reach	38m (Incl. End Hose 3m)
Unfolding Height	12.2m
End Hose Length	3m
Delivery Pipe Dia.	125mm

OUTRIGGER

Front Outrigger	Two Stage Diagonal Extension
	Full Spread Width 9.3m
Rear Outrigger Type	One Stage Swing-out
	Full Spread Width 12.1m

OUTRIGGER SPREAD



Note) Technical armendments are reserved. The specifications are subject to change with or without prior notice.

EVERDIGM

EVERDIGM is large sized company with \$250M turnover providing customers across the world with its quailty products. EVERDIGM has been working and growing based on the platform of advanced quality, professionalism and real satisfaction. Standing behind the customers taking responsibility at all stage its product life cycle is EVERDIGM's commitment.

Build the Future

The spirit, "build the future", enables EVERDIGM to make a remarkable growth over 80 countries now. EVERDIGM offers the best value concrete pump which is key to build the brighter future for dealers and customers.

Concrete Pump

- Free Flow Hydraulic System
- Boom Pump Ranging from 21M to 60M
- Placing Boom of Various Design
- High Pressure Trailer and Line Pump



Unit : m

60

• 21	24	28	30	32 33	36.37	39 41 42 4	•	47	50	52 53	56
_ 1	24	20	50	02 00	50.57	55 41 42 -	+0	47	50	52 55	50
-	-			(5.4	•						
Trail	er Pum	ıp Lin	e-uj	p (Max	. Con	crete Pro	essure) L	Init : ba	ar	
Trail	er Pum	ıp Lin	ie-ul	p (Max	c. Con	crete Pro	essure) L	Init : ba	ar	

Truck Mounted Boom Pump Line-up (Max, Vertical Reach)

Line Pump Line-up (Max. Concrete Pressure) Unit : bar

110 170 230 280

Placing Boom Line-up (Max. Horizontal Reach) Unit : m

24 28 30 32 36 42 48

Distributed by		



@EVERDIGM Corp. Printed in Korea

